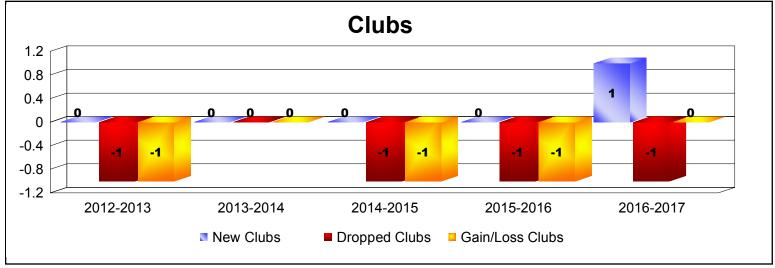
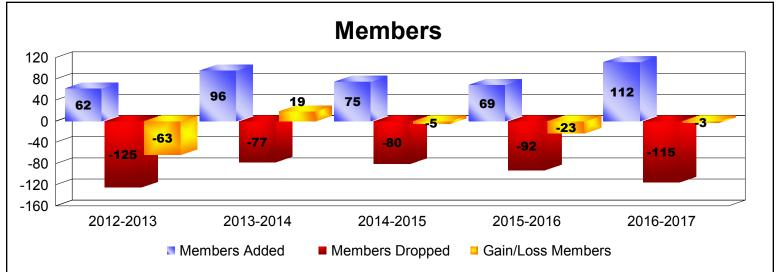
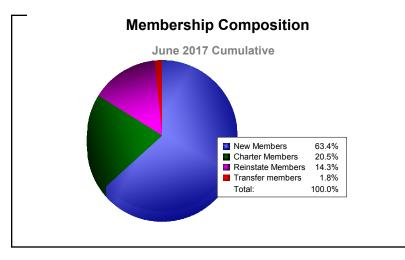
District S 1

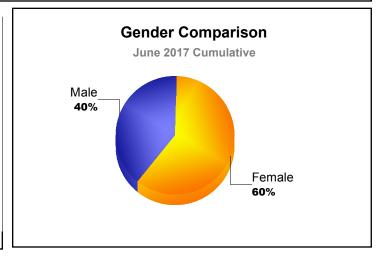
As of June 2017 Cumulative

Year	New Clubs	Dropped Clubs	Gain/ Loss Clubs	New Members	Charter Members	Reinstate Members	Transfer Members	Total Member Added	Total Members Dropped	Gain/ Loss Members
2012-2013	0	-1	-1	56	0	5	1	62	-125	-63
2013-2014	0	0	0	85	2	9	0	96	-77	19
2014-2015	0	-1	-1	69	0	4	2	75	-80	-5
2015-2016	0	-1	-1	63	1	5	0	69	-92	-23
2016-2017	1	-1	0	71	23	16	2	112	-115	-3
Average	0	-1	-1	69	5	8	1	83	-98	-15









MBR0065 Page 1 of 1 7/21/2017 12:53:17PM